





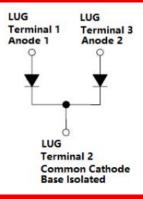
# 200CMQ035/200CMQ040/200CMQ045 SCHOTTKY RECTIFIER



## **Features**

- 150 °C T<sub>J</sub> operation
- Center tap module
- High purity, high temperature epoxy encapsulation for
- enhanced mechanical strength and moisture resistance
- Low forward voltage drop
- High frequency operation
- Guard ring for enhanced ruggedness and long term reliability
- Base plate: Nickel plated; Terminals: Nickel plated
- The terminal hardware is supplied with the module.
- The mounting hardware is not supplied. Recommended is the use of 1/4-20 or M6 screws with spring washer.
- This is a Pb Free Device
- All SMC parts are traceable to the wafer lot
- Additional testing can be offered upon request

## **Circuit Diagram**



### **Applications**

- · High current switching power supply
- Plating power supply
- Free-Wheeling diodes
- Reverse battery protection
- Converters
- UPS System
- Welding

### Maximum Ratings(limiting values, at 25 °C unless otherwise specified)

Characteristics	Symbol	Condition	Max.		Units
Peak Repetitive Reverse Voltage	$V_{RRM}$	-	35	200CMQ035	
Working Peak Reverse Voltage	$V_{RWM}$		40	200CMQ040	V
DC Blocking Voltage	VR		45	200CMQ045	
Average Poetified Forward Current	1	50% duty cycle @T <sub>C</sub> =114°C,	100(Per Leg)		A
Average Rectified Forward Current	I <sub>F(AV)</sub>	rectangular wave form	200(Per Device)		
Peak One Cycle Non-Repetitive			1860		А
Surge Current (Per Leg)	I <sub>FSM</sub>	8.3 ms, half Sine pulse			
Non-Repetitive Avalanche	E <sub>AS</sub>	T <sub>J</sub> =25°C,I <sub>AS</sub> =20A,L=0.67mH	135		mJ
Energy(Peg Leg)	LAS	13 20 0,1A3 2011,E 0.0711111		100	1110
Repetitive Avalanche Current		Current decaying linearly to zero			
(Peg Leg)	I <sub>AR</sub>	in 1 µsec Frequency limited by		20	Α
		Tյ max. V <sub>A</sub> =1.5×V <sub>R</sub> typical			

- China Germany Korea Singapore United States •
- http://www.smc-diodes.com sales@ smc-diodes.com •









# **Electrical Characteristics:**

Characteristics	Symbol	Condition	Тур.	Max.	Units
Forward Voltage Drop(Per Leg)*	V <sub>F1</sub>	@ 100A, Pulse, T <sub>J</sub> = 25 °C @ 200A, Pulse, T <sub>J</sub> = 25 °C	0.57 0.69	0.65 0.75	V
	V <sub>F2</sub>	@ 100A, Pulse, T <sub>J</sub> = 125 °C @ 200A, Pulse, T <sub>J</sub> = 125 °C	0.51 0.64	0.55 0.70	V
Reverse Current(Per Leg)*	I <sub>R1</sub>	$@V_R = \text{rated } V_{R,} T_J = 25  ^{\circ}\text{C}$	0.3	10	mA
	I <sub>R2</sub>	$@V_R = \text{rated } V_{R_i} T_J = 125  ^{\circ}\text{C}$	66	500	mA
Junction Capacitance(Per leg)	Ст	$@V_R = 5V, T_C = 25 °C$ $f_{SIG} = 1MHz$	4333	5200	pF
Voltage Rate of Change	dv/dt	-	-	10,000	V/μs

<sup>\*</sup> Pulse width < 300 µs, duty cycle < 2%

# **Thermal-Mechanical Specifications:**

Characteristics	Symbol	Condition	Specif	Units	
Junction Temperature	ΤJ	-	-55 to +150		°C
Storage Temperature	T <sub>stg</sub>	-	-55 to +150		°C
Typical Thermal Resistance Junction to Case(Per leg)	$R_{ heta JC}$	DC operation	0.30		°C/W
Typical Thermal Resistance Junction to Case(Per package)	$R_{ heta JC}$	DC operation	0.15		°C/W
Typical Thermal Resistance, case to Heat Sink	$R_{ heta cs}$	Mounting surface, smooth and greased	0.05		°C/W
Mounting Torque	ТМ	-	Mounting Torque	3.84(min) 4.80(max)	- Nm
			Terminal Torque	2.35(min) 3.43(max)	
Approximate Weight	wt	-	110		
Case Style	PRM4 Isolated				

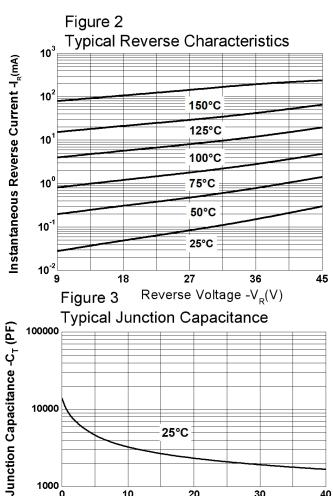




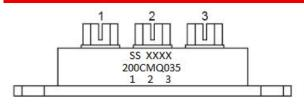


## **Ratings and Characteristics Curves**

Figure1 Typical Forward Characteristics Instantaneous Forward Current -I<sub>F</sub>(A) 10<sup>2</sup> 150°C 125°C 25°C 10<sup>1</sup> 10<sup>0</sup>0.1 0.3 0.5 0.7 0.9 Forward Voltage -V<sub>F</sub>(V)



## **Marking Diagram**



# **Ordering Information**

10

1000 <u></u>

Device	evice Package	
200CMQ SERIES	PRM4 Isolated (Pb-Free)	9 pcs/box

25°C

20

Reverse Voltage -V<sub>p</sub>(V)

40

Where XXXX is YYWW

200CMQ035 = Part name SS = SS = Year ww = Week

Cautions: Molding resin

Epoxy resin UL:94V-0

- China Germany Korea Singapore United States
  - http://www.smc-diodes.com sales@ smc-diodes.com •

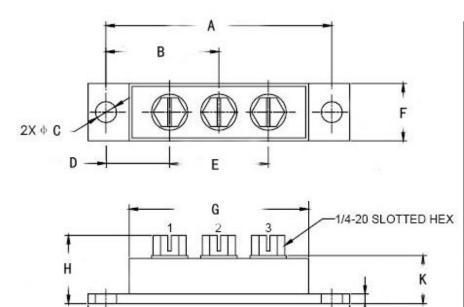






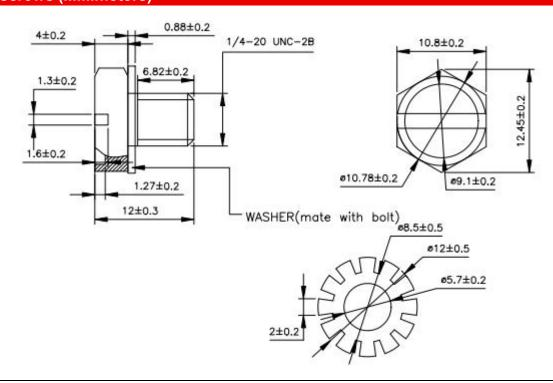


## **Mechanical Dimensions PRM4 Isolated(Millimeters/Inches)**



SYMBOL	Millimeters		Inches		
	Min.	Max.	Min.	Max.	
А	78.74	81.28	3.100	3.200	
В	37.47	42.55	1.475	1.675	
С	6.89	7.69	0.271	0.303	
D	19.51	24.59	0.768	0.968	
Е	33.02	38.10	1.300	1.500	
F	17.78	20.32	0.700	0.800	
G	60.96	64.77	2.400	2.550	
Н	17.56	23.55	0.691	0.927	
I	90.17	92.71	3.550	3.650	
J	3.02	3.68	0.119	0.145	
K	15.75	17.50	0.620	0.689	

# 1/4-20 screws (Millimeters)



- China Germany Korea Singapore United States
  - http://www.smc-diodes.com sales@ smc-diodes.com •









#### DISCLAIMER:

- 1- The information given herein, including the specifications and dimensions, is subject to change without prior notice to improve product characteristics. Before ordering, purchasers are advised to contact the SMC Diode Solutions sales department for the latest version of the datasheet(s).
- 2- In cases where extremely high reliability is required (such as use in nuclear power control, aerospace and aviation, traffic equipment, medical equipment, and safety equipment), safety should be ensured by using semiconductor devices that feature assured safety or by means of users' fail-safe precautions or other arrangement.
- 3- In no event shall SMC Diode Solutions be liable for any damages that may result from an accident or any other cause during operation of the user's units according to the datasheet(s). SMC Diode Solution assumes no responsibility for any intellectual property claims or any other problems that may result from applications of information, products or circuits described in the datasheets.
- 4- In no event shall SMC Diode Solutions be liable for any failure in a semiconductor device or any secondary damage resulting from use at a value exceeding the absolute maximum rating.
- 5- No license is granted by the datasheet(s) under any patents or other rights of any third party or SMC Diode Solutions.
- 6- The datasheet(s) may not be reproduced or duplicated, in any form, in whole or part, without the expressed written permission of SMC Diode Solutions.
- 7- The products (technologies) described in the datasheet(s) are not to be provided to any party whose purpose in their application will hinder maintenance of international peace and safety nor are they to be applied to that purpose by their direct purchasers or any third party. When exporting these products (technologies), the necessary procedures are to be taken in accordance with related laws and regulations..